Building Strong Reading Lessons Using OER

Rachel Baron

TIU 11--Distance Learning Associate

Agenda

Poll

What is OER?

ReadWorks mini tour

CommonLit mini tour

Strengths and Weaknesses

Flexible strategies

Practical considerations

Resources

Q&A

Poll

If you are not currently teaching, you can answer on behalf of your program or the teachers that you'll be sharing this information with.

What is OER?

OER = Open Educational Resources

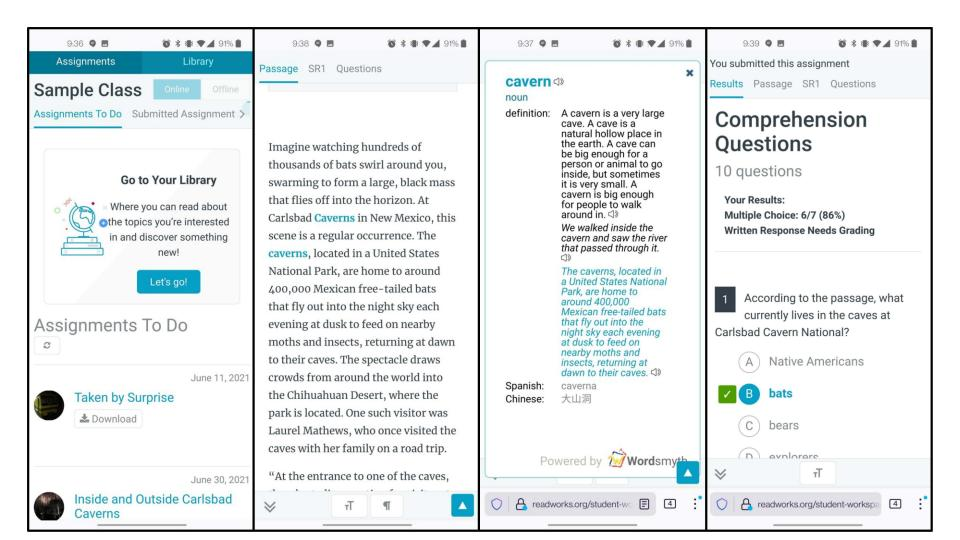
teaching, learning, and research materials that are either (a) in the public domain or (b) licensed in a manner that provides everyone with free and perpetual permission to engage in the 5R activities. (retain, reuse, revise, remix, and redistribute) https://creativecommons.org/about/program-areas/education-oer/

...however...

Free resources that teachers can use, adapt, and share with students

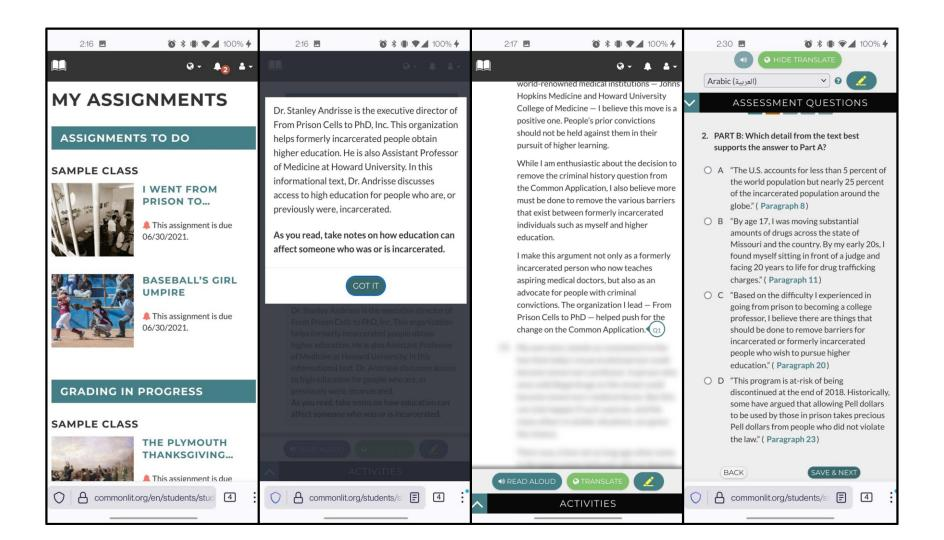
ReadWorks Mini-Tour

- Search for a text
- View options for assignment
- See class progress



CommonLit Mini-Tour

- Search for a text
- View options for assignment
- See class progress



Making use of strengths

- Use search tools to choose appropriate readings (level and topic)
 - Use Lexiles, skills, and topics
 - Paired texts
- Student supports
 - Accessibility options: font size, highlighting, footnotes, etc. (similar to GED, HiSET, TABE...)
 - Read aloud
 - Differentiation
- Assign--and build on--the questions
 - Use their questions!
 - CommonLit: guided reading and discussion questions
- Use the teacher tools
 - Give students individual feedback
 - Look for class-wide trends

Filling in the Gaps

- Provide instruction in reading strategies
 - Encourage multiple readings
 - Provide guiding questions
 - Use think-alouds
 - Pre-teach skills that students can apply in the reading (ex: text structure)
- Create tasks geared toward a focus standard
 - Additional questions
 - Writing/speaking assignments
 - Highlighting and graphic organizers

Flexible Strategies: Highlighting

Give students a specific highlighting assignment:

Highlight the author's 4 main reasons for supporting x. (Anchor 2)

Highlight evidence in favor of x in green and the counterargument in yellow. (Anchor 8)

Highlight words that show how the narrator feels about x. (Anchor 4)

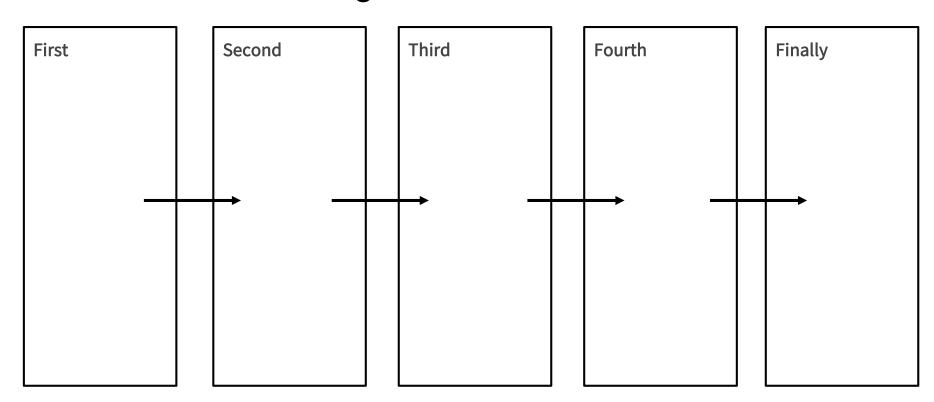
- Model
- 2. Practice
- 3. Provide feedback

Flexible Strategies: Graphic Organizers

- As an active reading tool
- As preparation for a conversation or extended writing activity
- As a comprehension assessment
- To prepare students for a future reading

The best graphic organizers are simple enough that a student can easily sketch them out on a blank piece of paper.

Time Order (Anchor 3)



Comparison (Anchor 9)

Article 1	Article 2
Similarities	

Evidence (Anchor 8)

Author's point	Evidence (strong, medium, or weak?)

Practical Concerns

Getting to know a new resource

- What does "free" mean?
- Try a simple task first
- Look for help
- Pretend you're a student
- Plan how you'll introduce it

Resources

Paadultedresources.org

- professional development
- guidance on counting hours from remote instruction
- accessing approved asynchronous lesson plans
- instructions for getting lesson plans approved

Readworks.org

 Check out the teacher manual and free webinars. There are also student-facing videos and handouts with instructions for logging in, etc.

Commonlit.org

- Help is built in the first time you attempt a task. There's also a help chat on every page.
- If you are the first person from your organization to create a teacher account, you may need to register your program's email domain. This happens pretty easily in most cases.

Comparison Chart

Questions?

Contact Information

If you would like a copy of this slide deck, please put your email in the chat.

Rachel Baron (she/her)

Distance Learning Associate at TIU 11

rbaron@tiu11.org